

INTRODUCTION

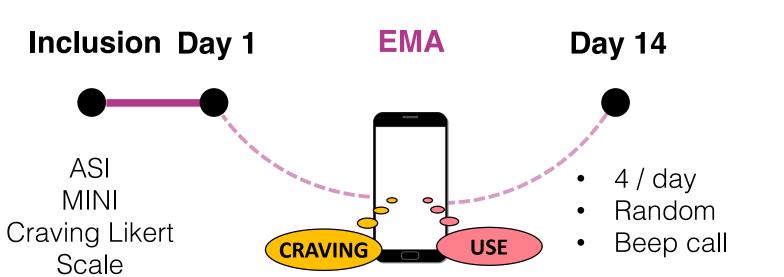
Most Ecological Momentary Assessment (EMA) studies, including in addiction research, have been conducted among students or patients (Serre et al, 2021). However, active illegal substance users with an untreated substance use disorder (SUD), which tend to have greater precariousness and higher severity, are generally excluded from such research which limits generally excluded from such resea role in this severity (Auriacombe et al, 2018). However, little is known about the feasibility and validity of EMA method in this population. OBJECTIVE: To explore the feasibility, acceptability and validity of an EMA protocol to capture daily life craving and substance users with an untreated SUD by comparing with patients initiating treatment for SUD.

METHODS

Population with addiction (SUD DSM-5 criteria):

1) HR: Regular users of substances with an untreated SUD from Harm Reduction settings (from January 2019 to April 2023)

2) TTT: Patients initiating SUD treatment in an outpatient clinic (from December 2019 to April 2023)



ASI: Addiction Severity Index; Drug and Alcohol Interviewer Severity Score (ISR) (Denis, et al. 2016) MINI: Mini International Neuropsychiatric Interview (Sheehan, et al. 1998)

Craving Likert Scale: past month mean and maximal intensities (0–10) (Lambert et al. 2022) EMA: Ecological Momentary Assessment (see Serre et al. 2012; Fatseas et al. 2015)

Variables:

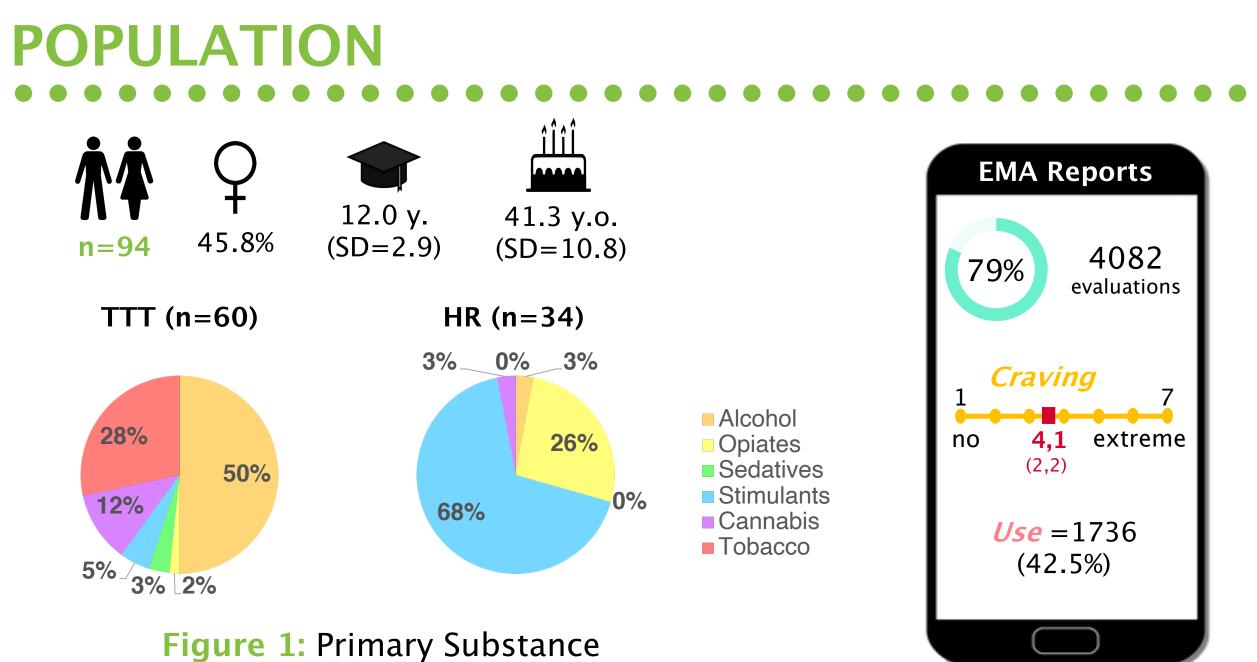
• Acceptance = acceptance rates among all eligible participants

environmental contexts as a function of time in the study.

- **Compliance** = average response rate to the daily interviews (EMA)
- **Fatigue effect** = change in frequency of missing data as a function of time in study • **Convergent validity** = concordance between ambulatory monitoring recorded data on craving and use with clinical measures of similar constructs or convergent assessment • **Time-dependent effects** = changes in the frequency of reports of activity, social and

Statistical analyses: (Based on Serre et al. 2012)

- **Compliance:** Wilcoxon test (z); Khi² of Pearson (χ^2)
- · Time-dependent effects & Convergent validity: Hierarchical linear and non-linear models (HLM)

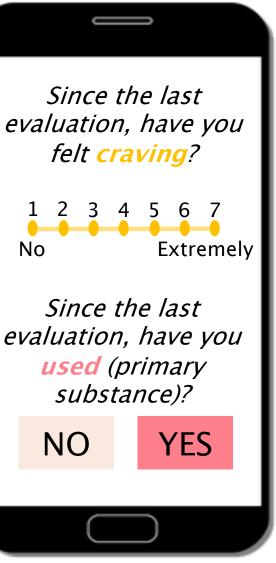


Feasibility of Ecological Momentary Assessment research among active illegal substance users with an untreated substance use disorder.

L. Lambert^{1,2}; C. Kervran^{1,3}; E. Baillet^{1,2}; L. Donnadieu^{1,2}; M. Auriacombe^{1,2,4}; F. Serre^{1,2}

- 1 University of Bordeaux, F–33076 Bordeaux, France
- 2 CNRS, SANPSY, UMR 6033, F-33076 Bordeaux, France
- 33000 Bordeaux, France

ACCEPTANCE & COMPLIANCE RATES Participants who started the EMA Total, n = 106 TTT, n = 64TT HR 59 *Average compliance (SD)* 72.75% (24.13) 198 % (182) 25.25% (50) **Participants with usable data** (> 30%) | Total, n = 94 2% (53) 78.00% (39) '% (48) 38.00% (19) *Average compliance (SD)* 79.33% (15.24) Thresholds of compliance 78.94% (15) '% (44) *≥ 75%* | 70.21% used in analysis; $\geq 30\%$ of EMA completed / n) *≥ 50%* | 92.55%



No

••••••••••••••••••••••••••••••••••••••	$\bullet \bullet $					
Populations	ТТ					
Screened (n)	35					
% Eligible (n)	50.70%					
Acceptance (% Included / n)	29.12%					
% Beginning the EMA protocol (n)	26.37%					
Minimum Compliance (% with enough data to be	91.67%					
used in analysis: $> 20\%$ of ΓMA completed (n)						

Table 1: Acceptance rate and minimum compliance between populations (from 2021 to April 2023 only)

TIME-DEPENDENT EFFECTS & CONVERGENT VALIE									
TTT			HR						
Time-dependent effects	Coef.	SE	T ratio	Time-dependent effects	Coef.	SE	T ratio		
Fatigue effect	-0.041	0.02	-1.738	Fatigue effect	<001	0.02	-0.008		
Activity frequency				Activity frequency					
Doing nothing	-0.012	0.03	-0.441	Doing nothing	0.020	0.04	0.542		
Working	0.001	0.03	0.064	Working	0.118	0.04	2.933**		
Social interaction				Social interaction					
Alone	0.022	0.02	0.952	Alone	0.028	0.03	1.059		
With family	-0.030	0.03	-1.173	With family	0.028	0.03	1.038		
Environmental context				Environmental context					
At home	0.028	0.03	1.085	At home	<.007	0.05	0.146		
At work	0.036	0.04	0.943	At work	0.120	0.03	4.038***		

Table 3: Time-dependent effects among participants in TTT and HR populations in EMA

Legends: * *p* < 0.05; ** *p* < 0.01; *** *p* < 0.001 All models are adjusted for age and sex

DISCUSSION

Main results: 1) Higher acceptance rate, lower minimum compliance rate (usable data > 30%) but comparable compliance rate in EMA for participants who passed the minimum threshold in HR compared to TTT population (50 and 75%). However, compensation for taking part in the study (higher above 75% of questionnaires completed) may have influenced the completion rate, particularly for the HR population. 2) No significant fatigue effect was observed by day in the study. While the activities and environmental categories examined did not vary by study duration, reporting having worked (to be at work) increased over time for the HR population. 3) Convergent validity has not been demonstrated, but graphically, we can see a trend towards craving, especially in the HR population. *Limits:* Differences in *primary substance* by population. Sample size was too small for analysis by *primary substance*. Conclusion: Comparable compliance in HR than in TTT (Moderate 50% and High 75% compliance), EMA protocol seems feasible for assessing craving and use in people with untreated SUD; as it was highlighted in another TTT sample before (see Serre et al, 2012; Fatseas et al 2015) *Perspectives:* Further studies may explore the daily life link between craving and substance use among active substances users with an untreated SUD.

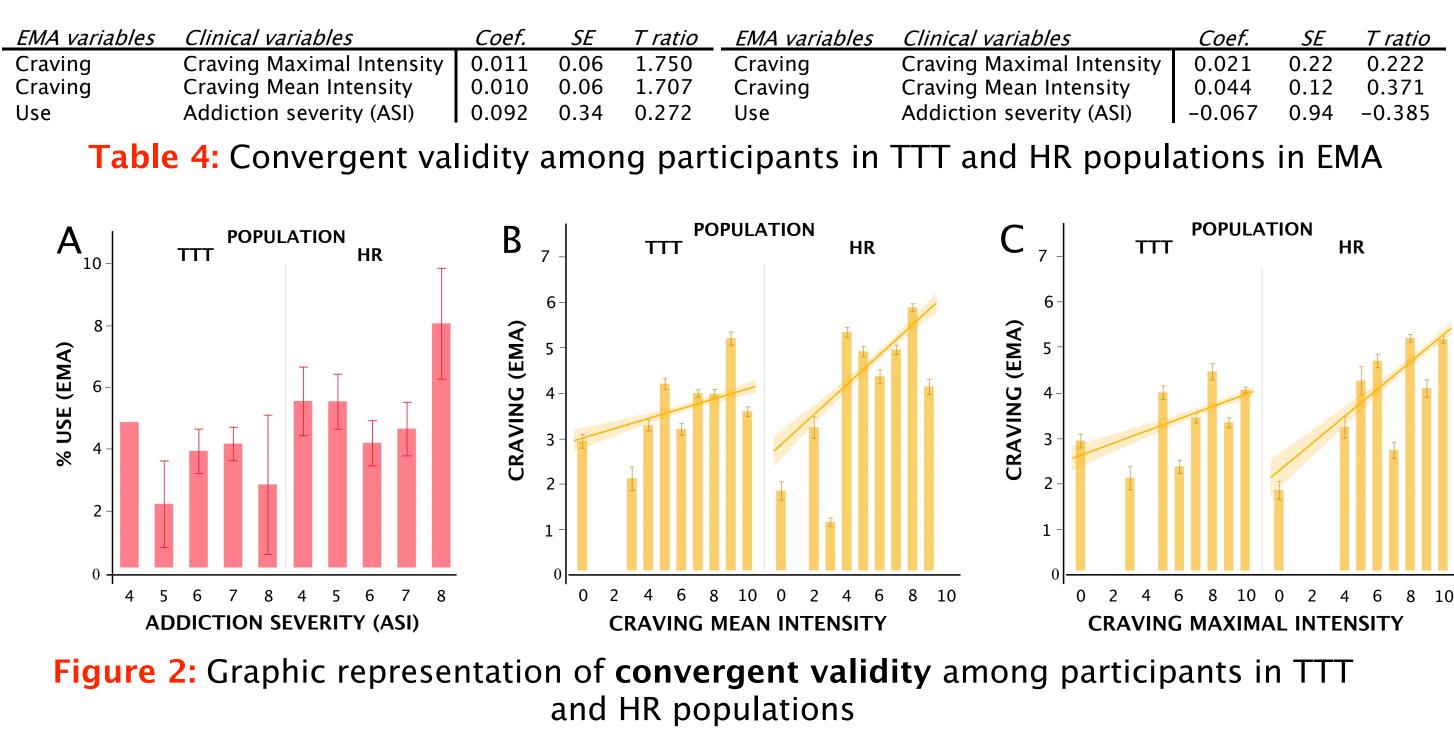


3 Univ. Bordeaux, INSERM, BPH, U1219, Mérisp/PHARES, Equipe Labellisée Ligue Contre le Cancer, CIC 1401, F-

4 Pôle Inter-établissement d'Addictologie, CH Charles Perrens and CHU de Bordeaux, F-33076 Bordeaux, France

Table 2: Compliance rate in EMA between populations

DITY

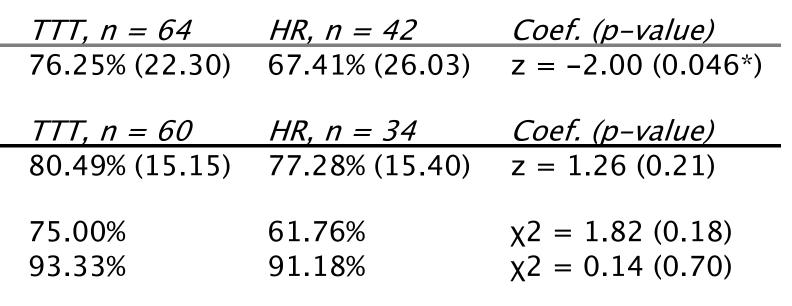


Funding: 2017–1R30114–00013238 Nouvelle– Aquitaine region, FR; IRESP-19-ADDICTIONS-16 **Conflicts of interest** : none



TTT





HR

